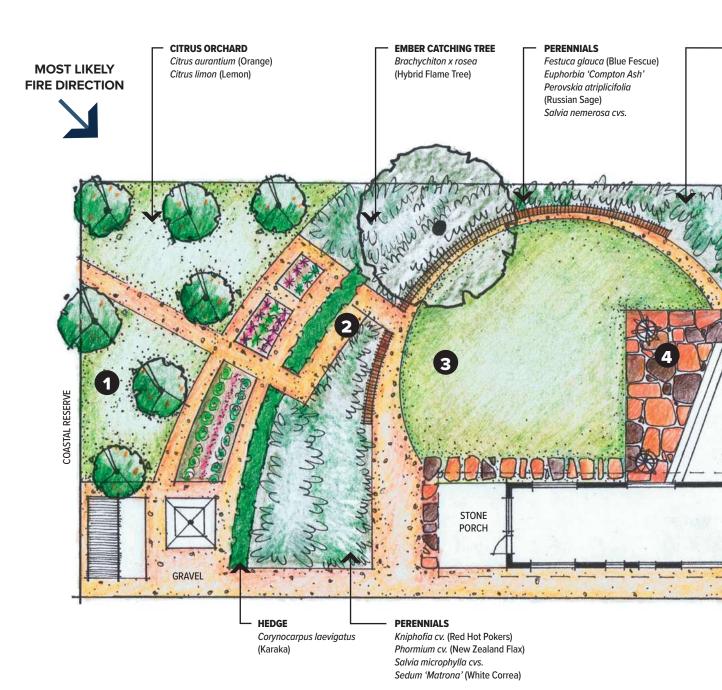
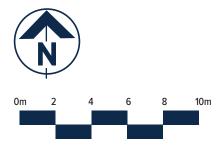




OUR COMMUNITY · OUR CFA





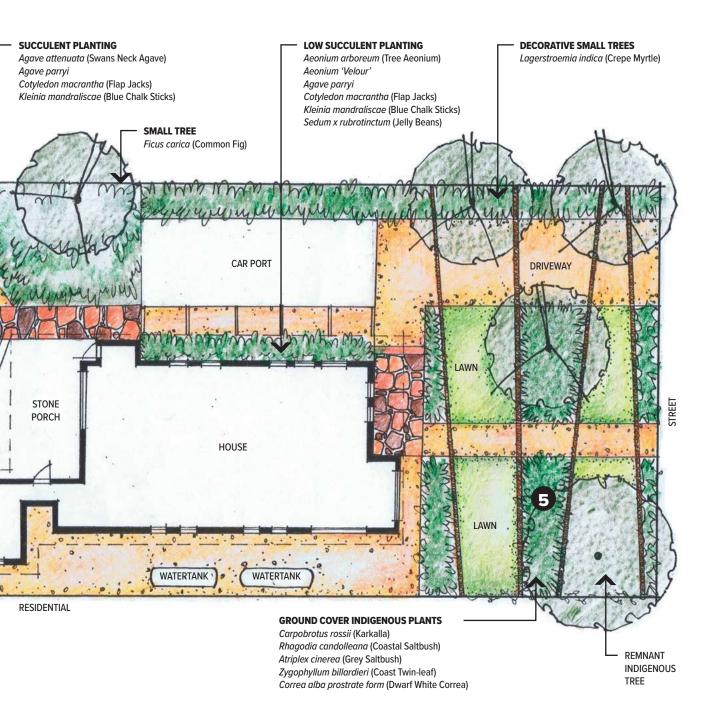


## 1

Create space between tree canopies to help prevent fire spreading from tree to tree. There should be at least two metres between mature canopies.

## 2

Use gravel paths and lawn to provide separation between garden beds. This breaks up the continuity of vegetation within the garden to prevent fuel corridors.



3

Locate areas of low fuel such as lawn or a well maintained veggie garden between the house and the most likely direction of a bushfire.

## 4

Use paving, gravel or stone around the house to keep plants away from windows, doors and other vulnerable parts of the building.



Avoid planting shrubs under trees. Instead use groundcovers with low flammability and lowgrowing succulents under trees to provide maximum separation between fuel at the ground level and the tree canopy. The location and arrangement of vegetation within a garden has a greater impact on how a bushfire will spread than the flammability of individual plants.

Use these four principles when designing your garden to reduce the risk of the garden contributing to house loss in a bushfire.

- Create defendable space
- Remove flammable objects from around the house
- Break up fuel continuity
- Carefully select, locate and maintain trees

Remember, a holistic approach to bushfire preparation is critical. While garden design and maintenance can improve the chances of a house surviving a bushfire, do not rely on these in isolation. In bushfire risk areas, on **Extreme** and **Catastrophic** days leaving early is always the safest option.

For more detail and to use CFA's online Plant Selection Key visit **cfa.vic.gov.au/plants** or call the VicEmergency Hotline on **1800 226 226**